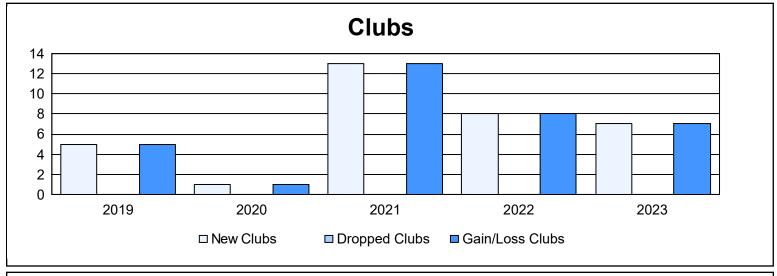
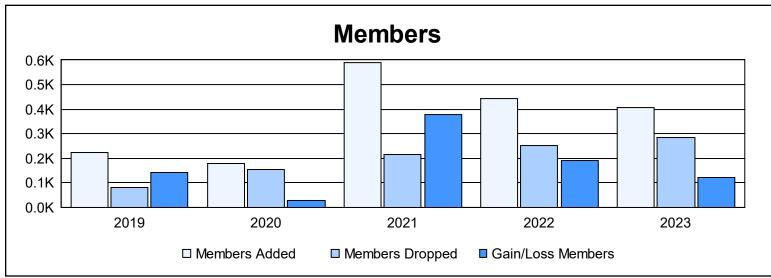
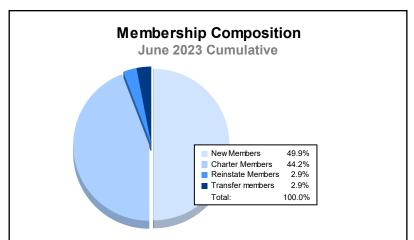
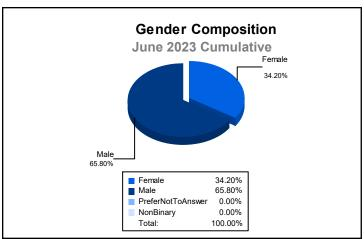
District 404 B3 As of June 2023 Cumulative

Year	New Clubs	Dropped Clubs	Gain/ Loss Clubs	New Members	Charter Members	Reinstate Members	Transfer Members	Total Member Added	Total Members Dropped	Gain/ Loss Members
2018-2019	5	0	5	97	120	4	1	222	81	141
2019-2020	1	0	1	148	29	0	1	178	152	26
2020-2021	13	0	13	271	295	11	13	590	214	376
2021-2022	8	0	8	250	189	1	2	442	250	192
2022-2023	7	0	7	203	180	12	12	407	285	122
Average	7	0	7	194	163	6	6	368	196	171









MBR0065 Page 2 of 2 10/6/2023 2:53:36PM